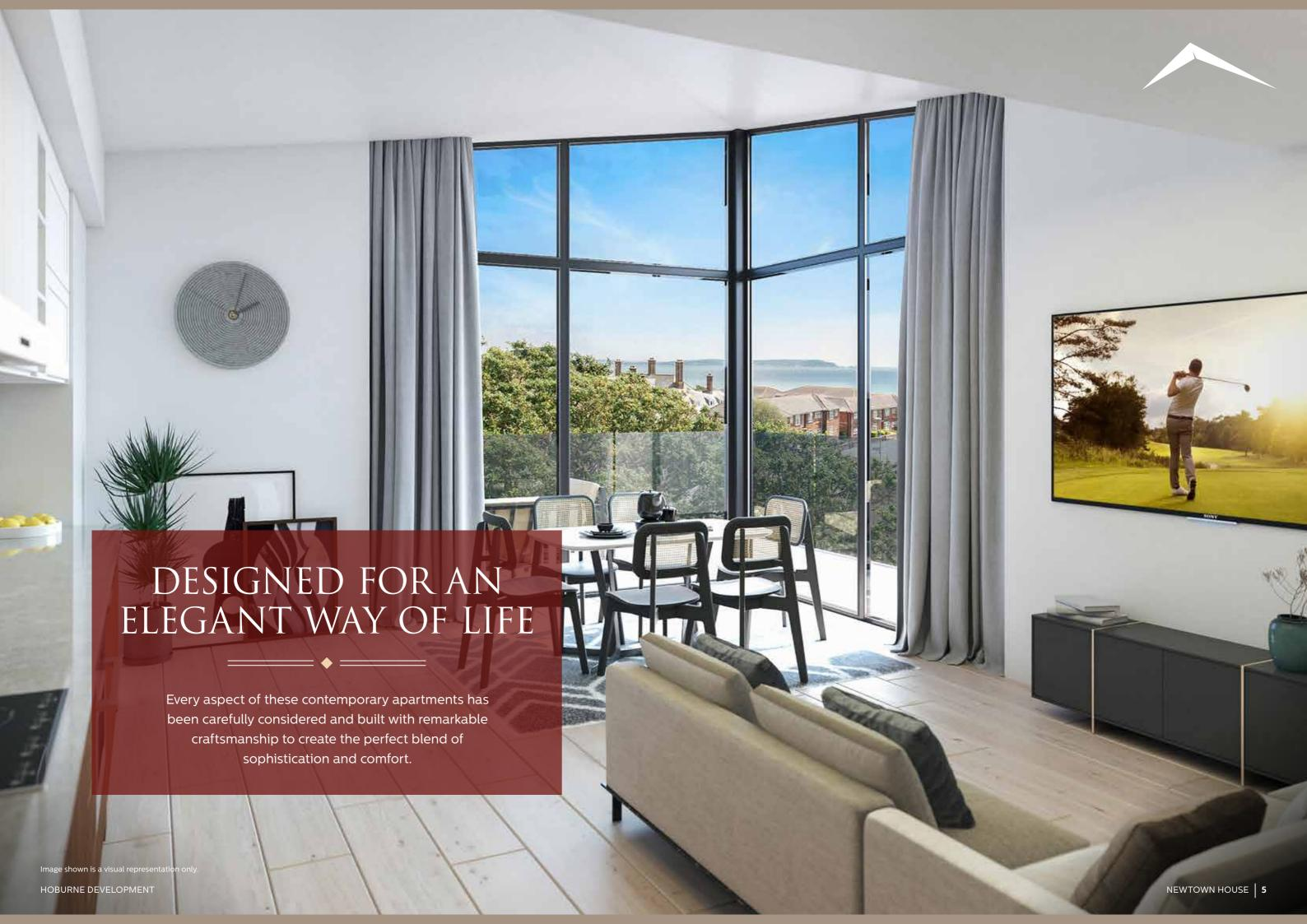
# NEWTOWN HOUSE

HIGHCLIFFE ON SEA










# THE LUXURY IS IN THE EXQUISITE DETAIL







From the moment you first walk into a beautifully designed Newtown House apartment, you'll feel an immediate sense of familiarity. Does it remind you of the plush suites of a sumptuous hotel? Could it be a room set from an interior design magazine you were recently browsing? It hardly matters because either way it could soon just become 'home'. Your elegant new home.

Generous open plan spaces offer the opportunity for formal and informal entertaining for guests to enjoy, while the bathrooms provide a further level of sophistication and elegance to be more quietly appreciated.

After enjoying a day out exploring the New Forest or the local beaches, or perhaps enjoying some local fine dining, a Michelin-starred meal or a relaxing spa day, your apartment in Newtown House is the perfect home to come back to. From tailor-made kitchens with designer integrated appliances to bespoke bedrooms and fitted wardrobes, every feature has been meticulously considered and implemented to strike that ideal balance between homely comfort and gentle extravagance.





# ENTERTAIN

- Bespoke kitchens complemented by high quality worktops and soft-close doors and drawers
- Integrated fridge/freezer, oven and dishwasher
- Integrated induction hob
- · Combo washer dryer

# INDULGE

- Wired for broadband
- Underfloor heating throughout
- Dimmer switches to living and dining areas (living room and dining room, where separate) and master bedroom
- Carpet to living room, hall and bedrooms





# EXPERIENCE

- Luxury vinyl flooring to all wet areas and kitchen
- Bespoke fitted wardrobes with interior fit out to master bedroom suite (plot dependent)
- TV points in the living room area, kitchen/ family area and bedrooms
- TV points to include pre-wiring for satellite TV (SkyQ), HD distribution and Ethernet

# APPRECIATE

- High quality sanitaryware with contemporary fittings
- Heated chrome towel radiator to bathrooms and ensuites
- Bespoke fitted mirrors to bathrooms and ensuites
- 10 year ICW New build warranty

\*Every new Hoburne Development property comes with a 10-year new home warranty policy from ICW.



HOBURNE DEVELOPMENT NEWTOWN HOUS

# PROPERTY SPECIFICATION



#### **GENERAL**

1 allocated parking space per apartment

Feature communal lighting

#### KITCHENS

Quartz work surfaces

Integrated appliances to include:

Electric fan oven - Induction hob - dishwasher -

fridge freezer - combo washer dryer

Stainless steel sink

Bespoke kitchen base units/wall units and doors

Brushed chrome handles

#### BATHROOM AND EN-SUITES

Bespoke bathrooms

Black fittings and taps

Vanity units including counter worktops and basins

Heated towel rails

Full height wall tiling to bathrooms and en suite wet areas

#### **ELECTRICAL AND HEATING**

Underfloor heating to all areas

Wired high level TV points to all bedrooms and lounge

Mains operated smoke alarms

LED downlighting to all dwellings

#### **FINISHES**

Fitted carpets to hallway, lounge and bedrooms

Luxury vinyl flooring to all wet areas and kitchens

Bespoke internal doors with chrome furniture

Aluminium external windows and patio doors

External outdoor space - balconies to all plots

Bespoke fitted wardrobes to all master bedrooms

#### EXTERNAL

Landscaped communal gardens with turfed lawns

Paved private patios to ground floor dwellings









Images shown are visual representations only.

HOBURNE DEVELOPMENT

# THE APARTMENTS















#### APARTMENT DETAILS

- 1 Two bedroom apartment with patio (773.50 ft²)
- One bedroom apartment with patio (559.94 ft²)
- Two bedroom apartment with patio (795.35 ft²)
- 4 One bedroom apartment with patio (634.75 ft<sup>2</sup>)
- Two bedroom apartment with patio (682.65 ft²)
- Two bedroom apartment with patio (684.16 ft²)

Images shown are visual representations only.

HOBURNE DEVELOPMENT NEWTOWN HOUSE | 13

# FIRST FLOOR



#### APARTMENT DETAILS

- 7 Three bedroom apartment with balcony (904.07 ft²)
- 8 One bedroom apartment with balcony (559.94 ft²)
- 9 Two bedroom apartment with balcony (795.35 ft²)
- One bedroom apartment with balcony (634.75 ft²)
- 11 Two bedroom apartment with balcony (729.58 ft²)

- 12 Two bedroom apartment with balcony (677.06 ft²)
- Two bedroom apartment with balcony (771.89 ft²)
- 14 Two bedroom apartment with balcony (804.82 ft²)
- Two bedroom apartment with balcony (805.69 ft²)







#### APARTMENT DETAILS

- 16 Three bedroom apartment with balcony (957.57 ft²)
- 17 Three bedroom apartment with balcony (942.39 ft²)
- One bedroom apartment with balcony (603.00 ft²)
- 19 Two bedroom apartment with balcony (732.17 ft²)
- Two bedroom apartment with balcony (628.40 ft²)
- Three bedroom apartment with balcony (984.48 ft²)
- Two bedroom apartment with balcony (686.96 ft²)
- One bedroom apartment with balcony (610.64 ft²)

HOBURNE DEVELOPMENT 15











# BEAUTIFUL BEACHES AND SCENIC WALKS RIGHT ON YOUR DOORSTEP

With views across to the sailing waterways of the Isle of Wight, and miles of natural beaches to your left and right, Highcliffe offers everything from active sea sports to sunbathing to gentle strolls.



Hengistbury Head beach





## THE NEW FOREST

Mentioned in the Doomsday Book and proclaimed 'Royal' by William the Conqueror, the New Forest is one of the most naturally beautiful places in the south of England. In the 17th Century it was the primary source of timber for Henry VIII's Royal Navy.

Today it is home to famously friendly ponies and donkeys who wander free over 71,000 acres. There are limitless opportunities for walking, camping, exploring, photography, picnics, cream teas, you name it. And all just a short drive away.

## MILES OF NATURAL BEACHES

Highcliffe beach and Mudeford Quay, with their unspoilt sands and stunning sunsets out to sea, are a short saunter from your new home. A little further along, Hengistbury Head is a picturesque peninsula nature reserve, but archaeological digs on the site date human activity back to the stone age!

Whatever your preference for beaches, whether it be watersports, sunbathing with an ice cream, or just walking the dog and blowing the cobwebs away, Highcliffe beach offers the perfect setting.



The New Forest



Historic Beaulieu village

## THE HISTORIC VILLAGE OF BEAULIEU

Named from the French words meaning 'beautiful place', Beaulieu itself is situated on the banks of the meandering Beaulieu river, which was once a site of great significance hosting an Abbey built in 1246. Today it is in ruins, but the village has remained largely unspoilt by progress, and is a favourite tourist stop for visitors to the New Forest.

Most famously, Beaulieu is home to the National Motor Museum which offers a fabulous day out for a spin through motoring history.





HOBURNE DEVELOPMENT NEWTOWN HOUSE 23



#### CHEWTON GLEN HOTEL AND SPA

Christchurch Road, New Milton BH25 6QS chewtonglen.com Tel: 01425 275 341

**Q**1 mile

With a menu heavily influenced by James Martin, The Kitchen offers an informal dining experience using some of the region's finest fresh fish.

#### THE CLIFF HOUSE

Marine Drive West, Barton on Sea, New Milton, BH25 7QL thecliffhouse.co.uk

Tel: 01425 619333

**Q** 2 miles

An independent restaurant, bar and rooms sitting on the cliff top in Barton on Sea, offering panoramic views of the Solent.

#### THE JETTY

95 Mudeford, Christchurch BH23 3NT thejetty.co.uk

Tel: 01202 400950

Specialising in seafood, with views across Christchurch Harbour, The Jetty in Mudeford is a fantastic spot for a bit of alfresco dining on a warm evening.

#### LIME WOOD HOTEL & RESTAURANT

Beaulieu Road, Lyndhurst SO43 7FZ limewoodhotel.co.uk

Tel: 023 8028 7177

• 14 miles

A relaxed, stylish and comfortable restaurant, full of character, yet unpretentious. Our Chefs create simple, seasonal and classic Italian-inspired dishes.

#### THE MONTAGU ARMS HOTEL

Palace Lane, Beaulieu, Brockenhurst SO42 7ZL montaguarmshotel.co.uk

Tel: 01590 612324

Proudly boasting three AA rosettes, The Terrace restaurant in the heart of Beaulieu has a reputation as one of the finest restaurants in the New Forest.

#### **NOISY LOBSTER**

Avon Beach, Mudeford, Christchurch BH23 4AN avon-beach.noisylobster.co.uk Tel: 01425 272162

**Q** 2.5 miles

A family-run, award-winning restaurant serving breakfast, lunch and dinner all year round. The idyllic setting on Mudeford Bay makes an appetising destination.

#### PEBBLE BEACH RESTAURANT

Marine Drive, Barton on Sea, New Milton BH25 7DZ pebblebeach-uk.com

Tel: 01425 627777

**Q** 2 miles

A relaxed coastal dining restaurant with a stunning vista, and breath taking views along the Dorset & Hampshire coastline.

#### THE PIG

Beaulieu Road, Brockenhurst SO42 7QL thepighotel.com

Tel: 01590 622354

**Q** 12 miles

With a varied menu supplemented by its own kitchen garden, The Pig is a big hit with families and rightly takes its place on the New Forest gourmet map.

#### RHINEFIELD HOUSE HOTEL

Rhinefield Road, Brockenhurst SO42 7QB handpickedhotels.co.uk

Tel: 01590 622922

**Q** 11 miles

A choice of two restaurants offering honest British food using the season's best ingredients to ensure all dishes are fresh, vibrant, and packed with flavour.

#### **URBAN REEF - SEAFRONT RESTAURANT**

Undercliff Drive, Boscombe, Bournemouth BH5 1BN urbanreef.com

Tel: 01202 443960

**Q** 8 miles

An exciting venue, right in the heart of the surfing community, which thrives on providing great hospitality to match its panoramic views over Bournemouth Bay.



#### CASTLEPOINT SHOPPING CENTRE

Castle Lane West, Bournemouth BH8 9UZ castlepointshopping.com
Tel: 01202 510050

8 miles

Castlepoint offers the very best selection of high street brands, a few dining options, and over 3000 free car spaces.

#### CHRIS WATSON FAMILY BUTCHERS

358 Lymington Road, Highcliffe, Christchurch BH23 5EY chriswatsonbutchers.shop Tel: 01425 273713

**Q** 0.5 miles

With over 30 years of experience, the independent butchers care deeply about what they do and aim to make meat appealing, modern and well presented.

#### GRAPE TREE

Saxon Square Shopping Centre, Christchurch BH23 1QA grapetree.co.uk Tel: 01202 929450

• 4 miles

Rooted in quality and value, Grape Tree provides a great range of health foods and wellbeing products including natural beauty, vitamins, minerals and supplements.

#### HENDY LAND ROVER

Bailey Drive, Barrack Road, Christchurch, Dorset BH23 2BN hendy.co.uk
Tel: 01202 070484

• 4 miles

The iconic Land Rover brand is one of Britain's greatest. As a specialist dealer, Hendy is proud to bring you the whole range of these stylish, capable, luxury 4x4s.



#### MARKS AND SPENCER SIMPLY FOOD

13 High Street, Christchurch BH23 1AB marksandspencer.com Tel: 01202 482070

• 4 miles

Every store is designed to offer a convenient range of high-quality food, including ready meals, fresh produce and staple groceries, plus wine, beer and flowers.

#### PARLOURMENTARY

7 Southbourne Grove, Bournemouth BH6 3QS parlourmentary.com

Tel: 01202 017181

• 6 miles

A unique, independent cheese shop in the heart of Southbourne. Supplying some of the finest cheese, cured meats and provisions from independent producers.

#### WAITROSE

33 Fountain Roundabout, Bargates, Christchurch BH23 1QD waitrose.com

Tel: 01202 496682 • 4 miles

4 IIIIles

One of Britain's best loved and well-regarded supermarket chains. Partnered with John Lewis, it is known and trusted for providing reliably high-quality produce.

#### WESTQUAY SHOPPING CENTRE

Harbour Parade, Southampton SO15 1QF west-quay.co.uk Tel: 02380 336828

21 miles

Based in Southampton, West Quay is a shopper's haven, containing around 130 major retailers such as M&S, Zara, Schuh, Waterstone's, Apple and Hollister Co.

# USEFUL CONTACTS

#### HIGHCLIFFE DENTAL PRACTICE

Diana Court, 237 Lymington Road, Highcliffe, Christchurch BH23 5EB highcliffedentalpractice.co.uk Tel: 01425 273025

#### HIGHCLIFFE MEDICAL CENTRE

248 Lymington Road, Highcliffe, Christchurch BH23 5ET highcliffemedicalcentre.co.uk
Tel: 01425 272203

#### HIGHCLIFFE POST OFFICE

348 Lymington Road, Highcliffe, Christchurch BH23 5EY postoffice.co.uk Tel: 0345 722 3344

# HIGHCLIFFE AND WALKFORD PARISH COUNCIL

Old School House, 254 Lymington Road, Highcliffe, Christchurch BH23 5ET highcliffewalkford-pc.gov.uk Tel: 01425 278665

#### **NEW FOREST KENNELS AND CATTERY**

94 Wayside Road, St Leonards, Ringwood BH24 2SL newforestkennelsandcattery.co.uk Tel: 01202 872463

## PRIORY VETERINARY GROUP - HIGHCLIFFE

301 Lymington Road, Highcliffe, Christchurch BH23 5EG prioryvetgroup.com Tel: 01425 273102

#### ROYAL BOURNEMOUTH HOSPITAL

Castle Lane East, Bournemouth BH7 7DW uhd.nhs.uk Tel: 01202 303626

HOBURNE DEVELOPMENT NEWTOWN HOUSE 27



#### ANYTIME FITNESS

Saxon Square, Christchurch BH23 1QA anytimefitness.co.uk Tel: 01202 031247

**Q** 1 mile

Conveniently located in Christchurch and open 24/7, the club provides the very best kit, a friendly team and group fitness classes all in a premium environment.

#### BH LIVE ACTIVE

Littledown, Chaseside, Bournemouth BH7 7DX bhliveactive.org.uk
Tel: 01202 055500

**Q** 6 miles

Set in 47 acres of parkland, with its own high ropes adventure complex, the centre provides some of the best gym, swimming and football facilities in the country.



#### DAVID LLOYD RINGWOOD

242 Christchurch Road, Ringwood BH24 3AS davidlloyd.co.uk Tel: 01425 470101

**9** 9 miles

Based in Ringwood, David Lloyd offers luxurious indoor and outdoor facilities, racquet courts, a heated pool, a new Battlebox outdoor training area and much more.

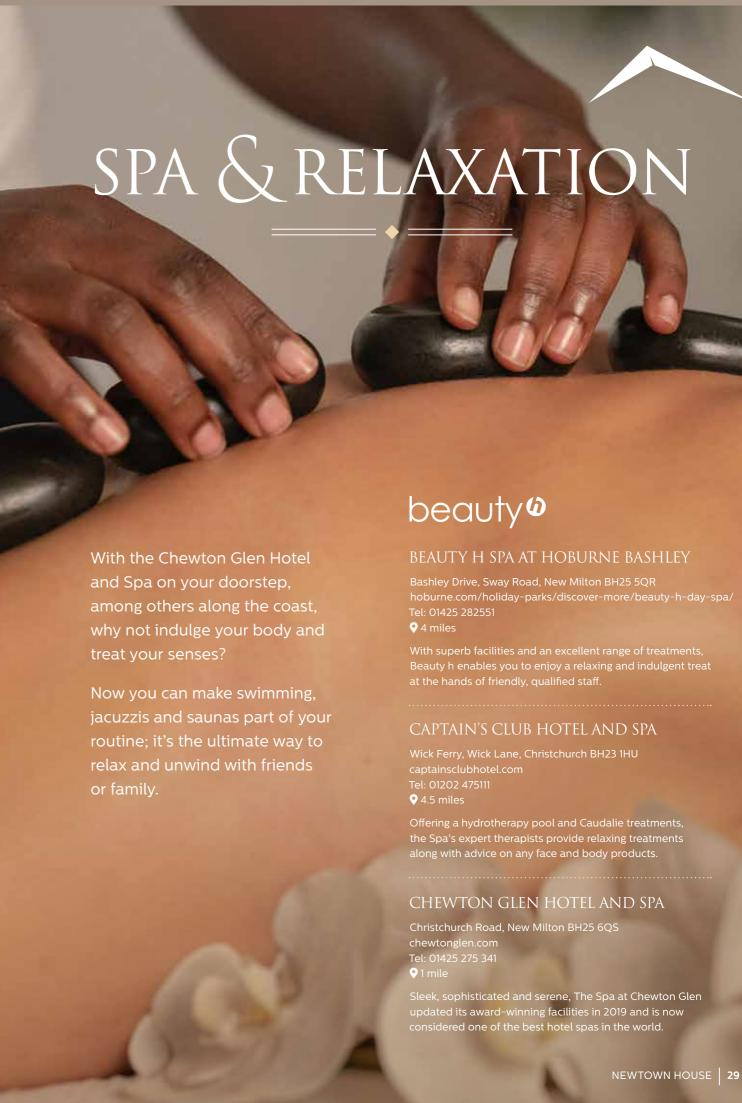


#### TWO RIVERSMEET LEISURE CENTRE

Two Riversmeet Leisure Centre, Christchurch BH23 1HW christchurch.gov.uk
Tel: 01202 817777

• 4 miles

Packed with facilities, the centre offers two swimming pools, fitness suite, 3G football pitches, squash courts, sports hall, indoor cycling studio, cafe and free wi-fi.



# OUTDOOR RECREATION



Newtown House is based in a wonderful spot to enjoy the great outdoors. With a variety of locations to play golf, tennis, swimming and other leisure activities, it's time to get out there and sharpen your skills, teach the children or simply enjoy the facilities.





#### **BULBURY WOODS GOLF CLUB**

Lytchett Minster, Poole, Dorset, BH16 6HR bulbury-woods.co.uk Tel: 01929 459574

• 21 miles

Breath-taking views await on this par 71, 6002 yard tree lined course famed for its quality of greens. The club has a friendly and relaxed environment.

#### BURLEY VALLEY SCHOOL OF RIDING

Bashley Common Road, New Milton BH25 5SH burleyvilla.co.uk Tel: 01425 610278

• 4 miles

Situated in the New Forest, the school offers English or Western saddle horse riding lessons for all standards in both indoor or outdoor arenas throughout the year.

#### CRANE VALLEY GOLF CLUB

The Clubhouse, Verwood, Dorset, BH31 7LH crane-valley.co.uk Tel: 01202 814088

• 18 miles

The 27 hole club's main features are its 18 hole championship Valley course, floodlit driving range and a clubhouse overlooking the stunning 184-acre site.

#### MUDEFORD WOOD TENNIS CLUB

Pipers Drive, Mudeford, Christchurch BH23 4TR mudefordwood.co.uk Tel: 01425 272084

Providing all-year-round action on three synthetic grass all-weather courts that's easier on the joints, MWTC competes in local tennis leagues and is LTA affiliated.

#### THE PROJECT CLIMBING CENTRE

Dolphin Centre, Poole BH15 1UD

Welcoming novice and experienced climbers alike the climbing centre in Poole provides courses to help everyone scale the heights of safe bouldering.

#### **SHORESPORTS**

Mudeford Quay, Chichester Way, BH23 4AB shoresports.co.uk Tel: 07867 575280

Using the safe and shallow waters of Christchurch Harbour, qualified instructors teach sailing, windsurfing, kayaking and stand-up-paddleboarding. Wetsuits provided.



#### AVON HEATH COUNTRY PARK

Brocks Pine, St. Leonard's, St Ives, Ringwood BH24 2DH dorsetcouncil.gov.uk

Tel: 01425 478082

**Q** 13 miles

Just outside Bournemouth, this beautiful Green Flagawarded park features a visitor centre secluded among acres of wetland heath, heather and pine woodlands.

#### HIGHCLIFFE CASTLE

Rothesay Drive, Highcliffe BH23 4LE highcliffecastle.co.uk Tel: 01202 093377

**Q**1 mile

Situated on the cliff top overlooking the Isle of Wight, the castle was built in 1835 in a Gothic Revival style with the gardens laid out by none other than Capability Brown.

#### MARWELL ZOO

Thompson's Lane, Colden Common, Winchester SO21 1]H marwell.org.uk Tel: 01962 777407

**Q** 33 miles

With hundreds of animals to meet and feed, including giraffes, tigers and penguins, Marwell Zoo gets you closer to the wonders of nature. Allow four hours for your visit.

#### MONKEY WORLD

Tout Hill, Longthorns, Wareham BH20 6HH monkeyworld.org

Tel: 01929 462537 **Q** 31 miles

Providing sanctuary for rescued and endangered primates, the centre features on TV's 'Monkey Life' and 'Monkey Business'. A fun and fascinating day for all the family.

#### MOORS VALLEY COUNTRY PARK

Horton Road, Ashley Heath BH24 2ET moors-valley.co.uk Tel: 01425 470721

**Q** 13 miles

Boasting a 9-hole golf course, narrow-gauge steam railway, play area, lake, Tree Top Trail and Visitor Centre, Moors Valley is one of the most popular parks in the south.

#### THE NEW FOREST

thenewforest.co.uk

Each season provides a change of scene from the majestic colours of spring and summer to the peaceful mists of autumn and the enchanting beauty of winter. This ancient and Royal national park with its rich history provides a stunning retreat from modern life. And all on your doorstep.

# ART & CULTURE

However you like to get your fix of the arts and culture, a short drive will allow you to experience concert halls, renowned art galleries, local theatres, and both independent and multiplex cinemas to regularly appreciate with the whole family.

'TAKE TIME TO APPRECIATE THE FINER THINGS IN LIFE'

#### BOURNEMOUTH INTERNATIONAL CENTRE

Exeter Road, Bournemouth, BH2 5BH bic co.uk

Tel: 0300 500 0595

• 10 miles

The Bournemouth International Centre (BIC) is an awardwinning premier conference, events and entertainment venue, situated at the town's centre whilst boasting panoramic views of its internationally-acclaimed coastline.

#### BOURNEMOUTH PAVILION

Westover Road, Bournemouth BH1 2BU bhlivetickets.co.uk Tel: 0300 500 0595

• 10 miles

Since opening in 1929, the theatre and concert hall has been redesigned several times and has played host to countless national superstars over the decades.

#### LIGHTHOUSE

Centre For The Arts, 21 Kingland Road, Poole BH15 1UG lighthousepoole.co.uk Tel: 01202 280000

The largest UK arts centre outside London. Lighthouse in Poole has a 1,500 seat concert hall, which is home to the Bournemouth Symphony Orchestra.

#### NATIONAL MOTOR MUSEUM

Beaulieu, New Forest SO42 7ZN beaulieu.co.uk Tel: 01590 612345

• 15 miles

From the earliest motor carriages to classic family saloons, the world-famous museum has one of the finest collections of cars, motorcycles and motoring memorabilia.





#### RED HOUSE MUSEUM AND GARDENS

Quay Road, Christchurch BH23 1BU hampshireculture.org.uk/red-house-museum-and-gardens Tel: 01202 482860

• 4 miles

A former Georgian workhouse, the museum explores the story of Christchurch from the Ice Age, through the Iron Age settlements at Hengistbury Head, and up to modern times.

#### THE REGENT CENTRE

51 High Street, Christchurch BH23 1AS regentcentre.co.uk Tel: 01202 499199

• 4 miles

Beginning life as a 1930s art deco cinema, then a bingo hall in the 70s, the building is now a thriving centre featuring regular films, plays, operas and concerts.

#### RUSSELL COTES GALLERY & MUSEUM

Cliff Promenade, Bournemouth BH1 3AA russellcotes.com Tel: 01202 128000

• 10 miles

Located on Bournemouth's East Cliff, the museum, once a Grade II listed building, displays local paintings and offers a fascinating insight into the town.







#### **BALLARD SCHOOL**

Fernhill Lane, New Milton BH25 5SU ballardschool.co.uk Tel: 01425 626900

3 miles

Formerly Edinburgh House, Ballard is an independent school for ages 2 to 16. In 2015 and 2016, it achieved a 100% GCSE pass rate of A\* to C in English and Maths.

#### **BOURNEMOUTH SCHOOL FOR BOYS**

East Way, Bournemouth BH8 9PY bournemouth-school.org Tel: 01202 512609

9 miles

BSB is a well-regarded grammar academy school and sixth form for boys aged 11 to 18. Since 2012, it has been designated a specialist language college.

#### BOURNEMOUTH SCHOOL FOR GIRLS

Castle Gate Close, Bournemouth BH8 9UJ bsg.bournemouth.sch.uk Tel: 01202 526289

8 miles

BSG is a highly rated grammar academy school and sixth form college, teaching girls aged 11 to 18. Since 2005, it has been a humanities specialist school.



#### **DURLSTON COURT PREP SCHOOL**

52 Becton Lane, Barton on Sea, New Milton BH25 7AQ durlstoncourt.co.uk Tel: 01425 610010

**Q** 3 miles

An independent school for ages 2 to 13, Durlston provides a first class academic education, with a wealth of opportunities. A sense of purpose and happiness is encouraged.

#### WALHAMPTON SCHOOL

School Lane, Walhampton, Lymington SO41 5ZG walhampton.com Tel: 01590 613300

**9** 9 miles

Merging with Hordle House in 1997, Walhampton is an independent school for ages 2 to 13 offering an outstanding education where each child is nurtured and valued.



# YOUR GUIDE TO THE BEST OF CHRISTCHURCH, HIGHCLIFFE AND THE SURROUNDING AREAS



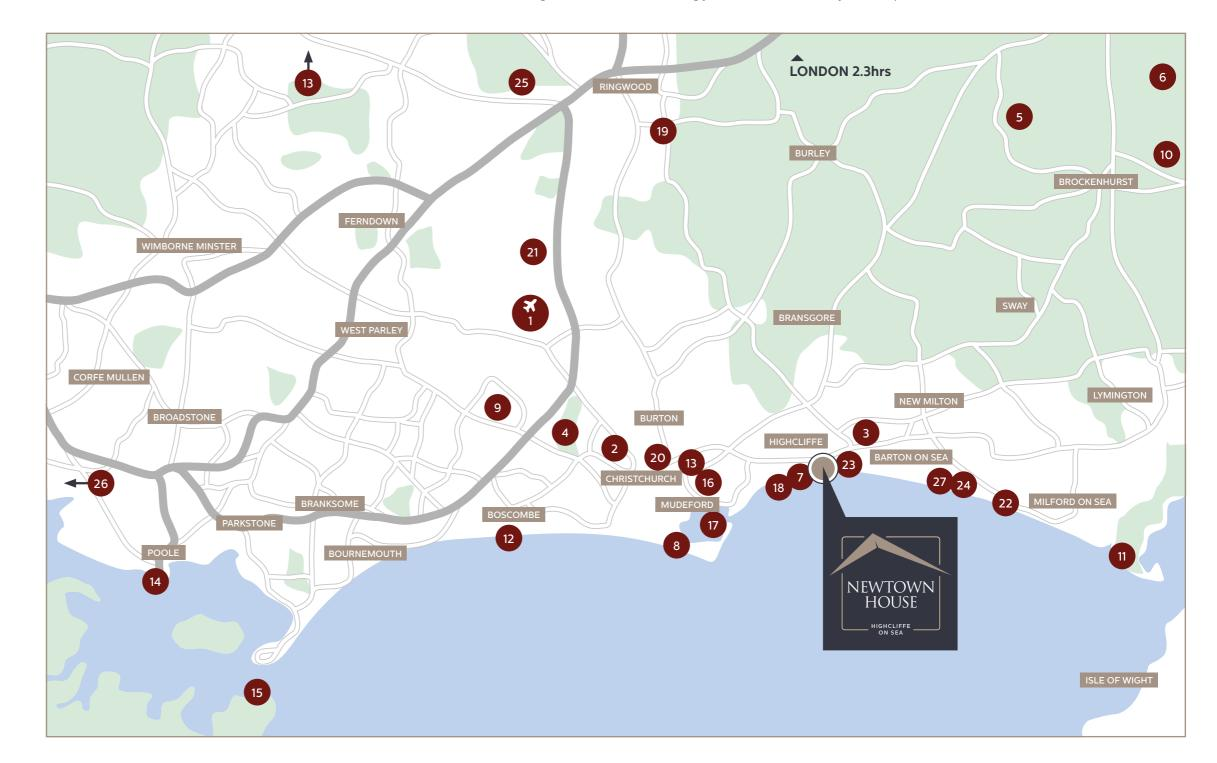
We've picked out what we think are the best attractions, sights and places to eat in your new neighbourhood. But it's just to get you started, the best thing about moving into a new home is making your own discoveries at your own pace!


#### TRANSPORT

- Bournemouth Airport
- Christchurch Train Station

#### PLACES OF INTEREST

- Chewton Glen Hotel
- Village Hotel Bournemouth
- Rhinefield House Hotel
- Lime Wood Hotel & Restaurant
- Highcliffe Castle
- Hengistbury Head
- Castlepoint Shopping Park
- The Pig Hotel & Restaurant
- Hurst Castle
- Urban Reef Seafront Cafe/Restaurant
- Hoburne Crane Valley Golf Club
- Poole Harbour
- Studland & Godlingston Heath Nature Reserve
- Christchurch Harbour Hotel
- Mudeford Quay
- Friars Cliff Beach
- Framptons Cafe, Bar & Kitchen
- Waitrose, Christchurch
- Snowtrax Alpine Activity Centre
- Barton-on-Sea Golf Club
- 23 The Oaks Pub & Brasserie
- The Cliff House Bar & Restaurant
- 25 Moors Valley Country Park & Forest
- Hoburne Bulbury Woods Golf Club
- Pebble Beach Restaurant





# IN THE PURSUIT OF EXCELLENCE

Hoburne Development is based in Christchurch, Dorset, and specialises in the design and development of a wide range of properties.

Part of Hoburne Limited, a successful family business since 1912, the company was formed in 1958. In our 63 years' experience, we've built up an impressive portfolio of developments that includes industrial units, commercial shops, flats and family homes.

Something else we've built up is a reputation for the highest quality standard of homes. We work closely with award-winning construction companies and renowned architects, managing every aspect of design and build. This ensures everything is finished to our high standards, using only the very best workmanship and materials.

We believe it shows in every property we build and in the way we support and look after every one of our customers. Buying a property with Hoburne Development is a journey, not just a transaction. One in which the customer always comes first and which has our family business values at its heart.

At the end of this journey, every new Hoburne Development property comes with a 10-year new home warranty policy from ICW and, for the first two years of ownership includes the full services of our Customer Care department.





Winkworth



1000

Dimensions are accurate as practicable, but should not be used as a basis for the purchase of furnishings and furniture. Specifications may vary. The contents herein are for information only and shall not form part of any contract or be a representation inducing any such contract. These properties are offered subject to availability. Applications are advised to contact the developer or estate agents to ascertain the availability of any particular property so as to avoid a fruitless journey.

Printed January 2023. Version 2.





**Head Office:** Burry and Knight Ltd, Hoburne Lane, Christchurch, Dorset BH23 4HP www.hoburnedevelopments.co.uk

For more information please contact:



01425 270055 highcliffe@winkworth.co.uk